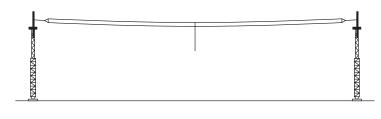
BASE ANTENNA 411 TERMINATED FOLDED DIPOLE



Codan's 411 Terminated Folded Dipole Antenna is a 2-wire antenna designed for broadband operation in fixed stations. Separate variations are available to support power levels of 150 or 1000 W. Easy to install, the 411 Antenna can be mounted horizontally between two support systems, or as an inverted "V" using a single central support mast.

PERFORMANCE

The 411 Antenna provides excellent performance for short to medium distance HF communications. It is offered in a range of lengths to suit installation requirements. To optimise the antenna for Near Vertical Incidence Skywave (NVIS) propagation use an inverted V configuration or adjust the installed height above ground. Designed and manufactured with corrosion and UV resistant materials to withstand all types of hostile environments.

EASY TO INSTALL

The 411 Antenna is supplied completely assembled and ready for installation. Installation hardware includes 60 m of high quality UV resistant rope and pulley as well as easy to understand installation instructions. A range of coaxial cable lengths and types are available but are ordered separately. Codan also has a large range of mast options that are suitable for use with the 411 Antenna.

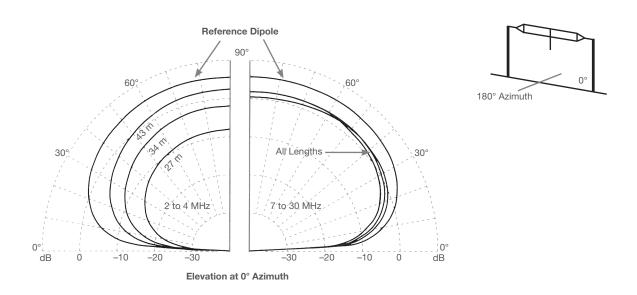
ANTENNA MODEL

The model of 411 Antenna should be selected to suit the application depending on the required power rating and the maximum amount of available space to install it. As a general rule the radiation efficiency of the 411 Antenna increases with antenna length so it is recommended to select the longest variant that will suit available space.

MODEL	LENGTH (M)	POWER (W)
15-00411-003	43	150
15-00411-004	34	150
15-00411-005	27	150
15-00411-012	43	1000
15-00411-011	34	1000

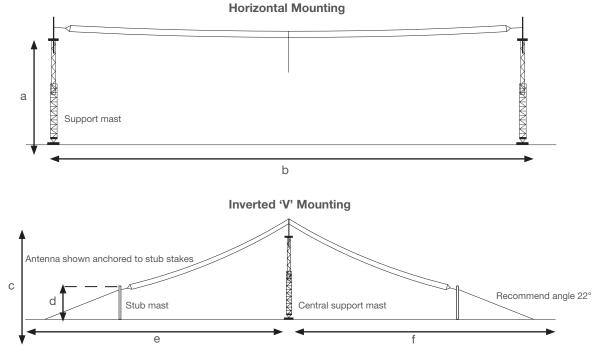
Notes:

- 1. The 43m antenna is 10dB more efficient from 2 to 4 MHz than the 27m version.
- 2. The reference dipole is 1/4 wavelength above ground.
- 3. Radiation patterns are for antenna installation heights recommend in the antenna mounting details.



BASE ANTENNA 411 TERMINATED FOLDED DIPOLE

ANTENNA INSTALLATION



Note: Antenna should be orientated at right angles to the preferred direction of propagation to maximise network performance.

ANTENNA MOUNTING DETAILS

MODEL	DIMENSIONS (M)						
	а	b	с	d	е	f	
15-00411-003/012	10	47	13	4.8	22	32	
15-00411-004/011	8	38	11	4.2	18	27	
15-00411-005	6.5	31	8	3	14.5	20	

Note: Dimension 'b' allows 2 metres between each end of the antenna and the support mast.

ACCESSORIES

- 30m RG58 Coaxial Cable
- 100m low loss RG213 Coaxial Cable
- RG213 Strain Relief Hardware
- In-line Lightning Arrestor
- Spare waterproof UHF plug

SPECIFICATION	8	PRACTICAL CRITERIA	
Frequency range	2 to 30 MHz	Recommended mast	15-60038 (alternative – see catalogue
Connector	UHF type socket	Distance, Tcvr to Antenna (m)	≤100 m
Input impedance	50 ohm	Grounding requirements	NO
VSWR	Typically 2.5:1	Footprint	Large (up to 47m not including guys)
Power rating	150 W PEP, 100 W CW 1000 W PEP, 600 W CW	Antenna Location	Roof
			Ground

Values noted are typical. Equipment descriptions and specifications subject to change without notice or obligation.

DATASHEET: Codan 411 Terminated Folded Dipole, 12-20054-EN, Issue 16, © 2020

CODANCOMMS.COM

AUSTRALIA +61 8 8305 0528	CANADA +1 250 382 8268	US +1 571 919 6432	UAE +971 44 53 72 01	SALES@CODANCOMMS.COM
---------------------------	-------------------------------	---------------------------	-----------------------------	----------------------